### **CONEBI 2023** Industry & Market Report

2022 data



Confederation of the

European Bicycle Industry

## Sales of Bicycles and EPACs in the EU27 (+UK) in 2022

20.2 million
Bikes and
EPACs sold

**-9.1%** 

Compared to 2021

5.5 million EPACs sold

+ 8.6%

Compared to 2021

## Sales of Bicycles and EPACs in the EU27 (+UK) in 2022

### **Top Markets**

#### Bikes & EPACs

- Germany
- France
- Great Britain

### **EPACs**

- Germany
- France
- Netherlands

#### **Bikes**

- Great Britain
- Germany
- France

## Turnover of Bicycles and EPACs Sales in the EU27 (+UK) in 2022

Bikes & EPACs

21.2€ bn

+7.4%

Compared to 2021

## Production of Bicycles and EPACs in the EU27 (+UK) 2022

15.3 million Bikes and EPACs produced

**- 5%** 

Compared to 2021

5.4 million EPACs produced

+ 19%

Compared to 2021

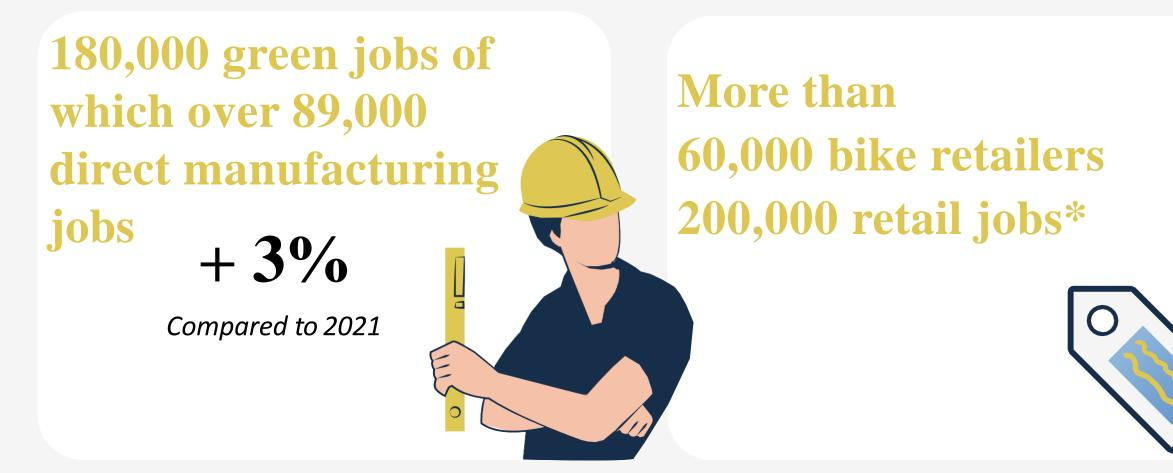
# Investments in the EU27 (+UK) Bicycle Industry in 2022

2.0€ bin

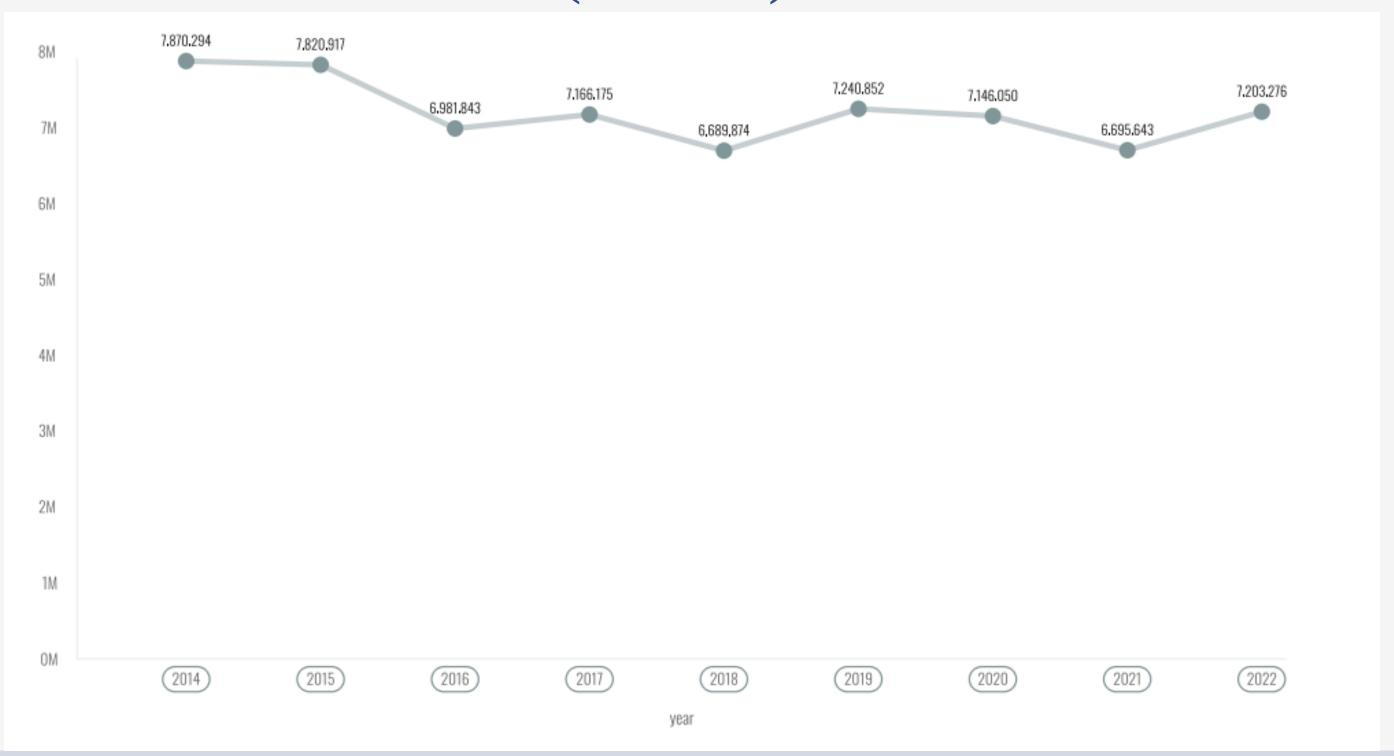
+14.3%

### EU27 (+ UK) Bicycle Industry 2022

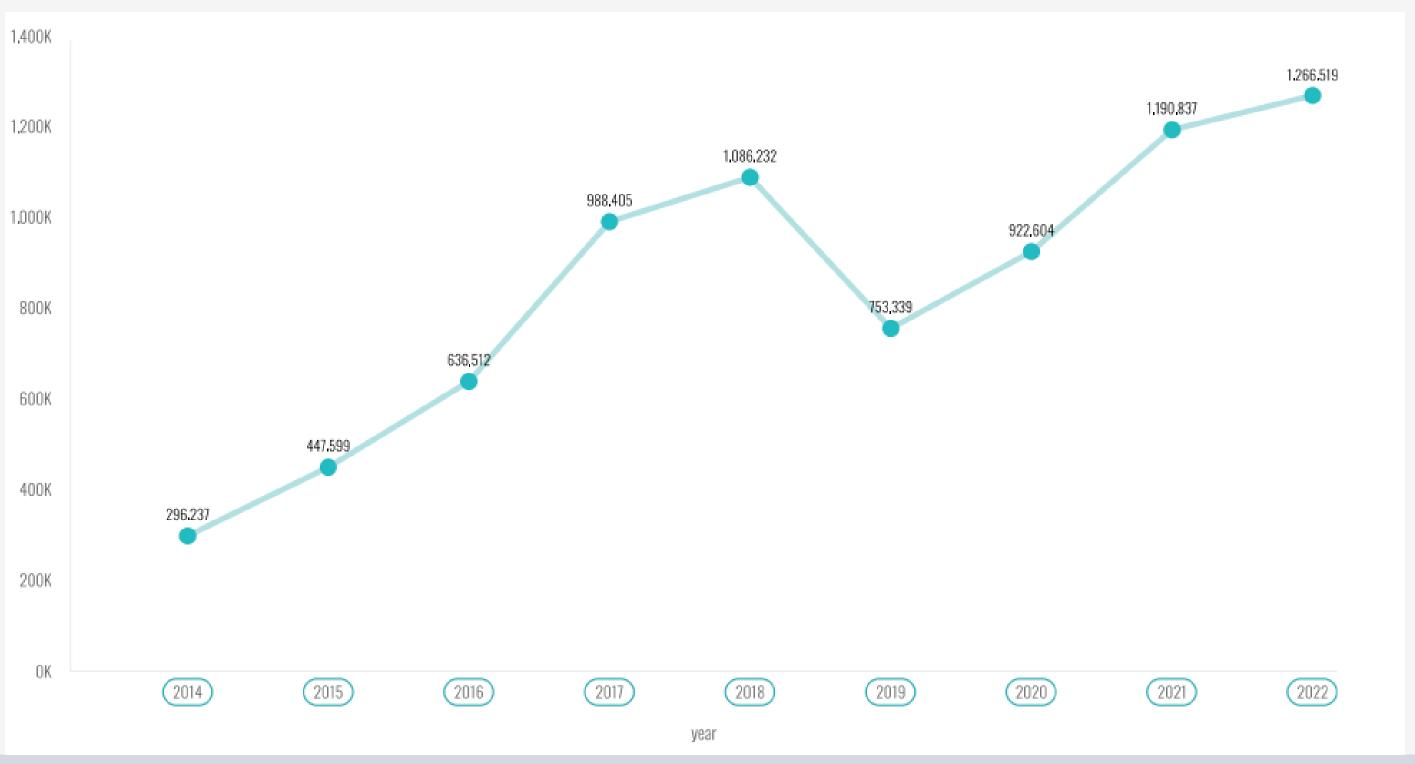




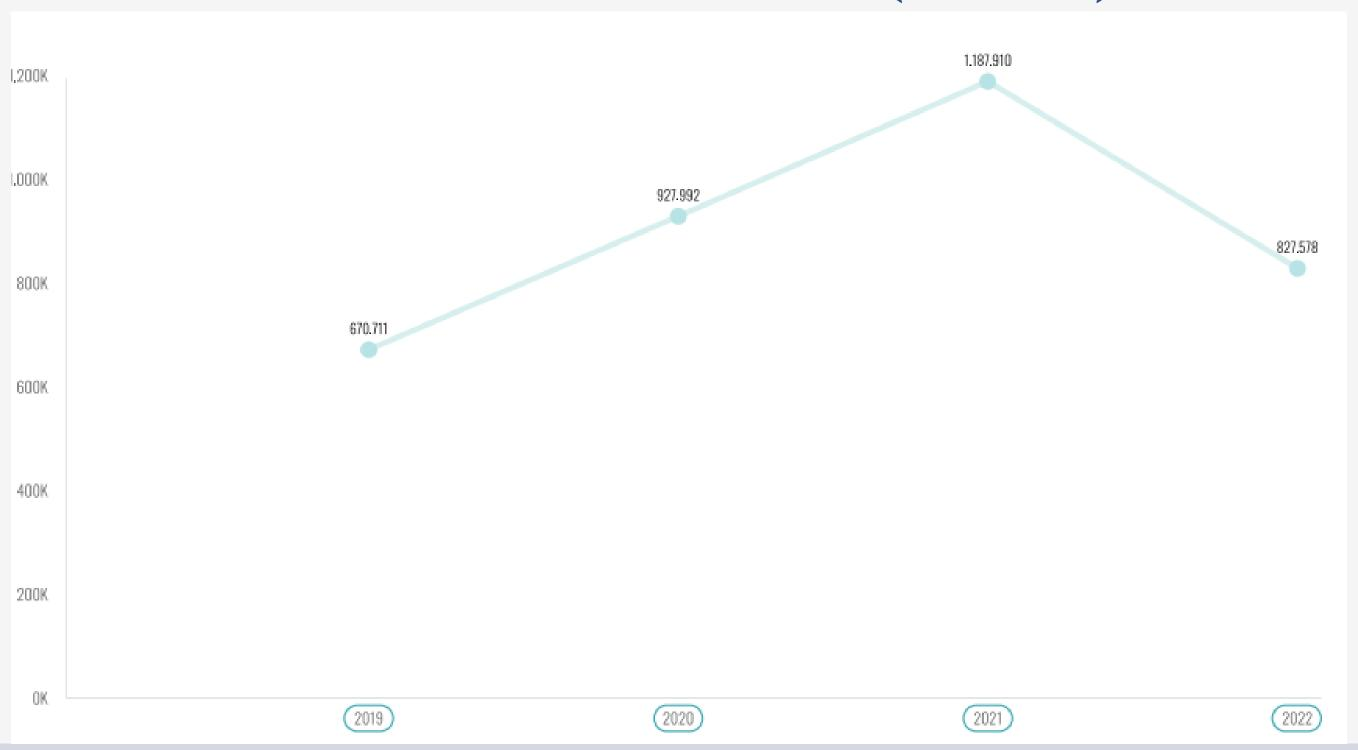
### Imports of bicycles EU 27 (+UK) 2022



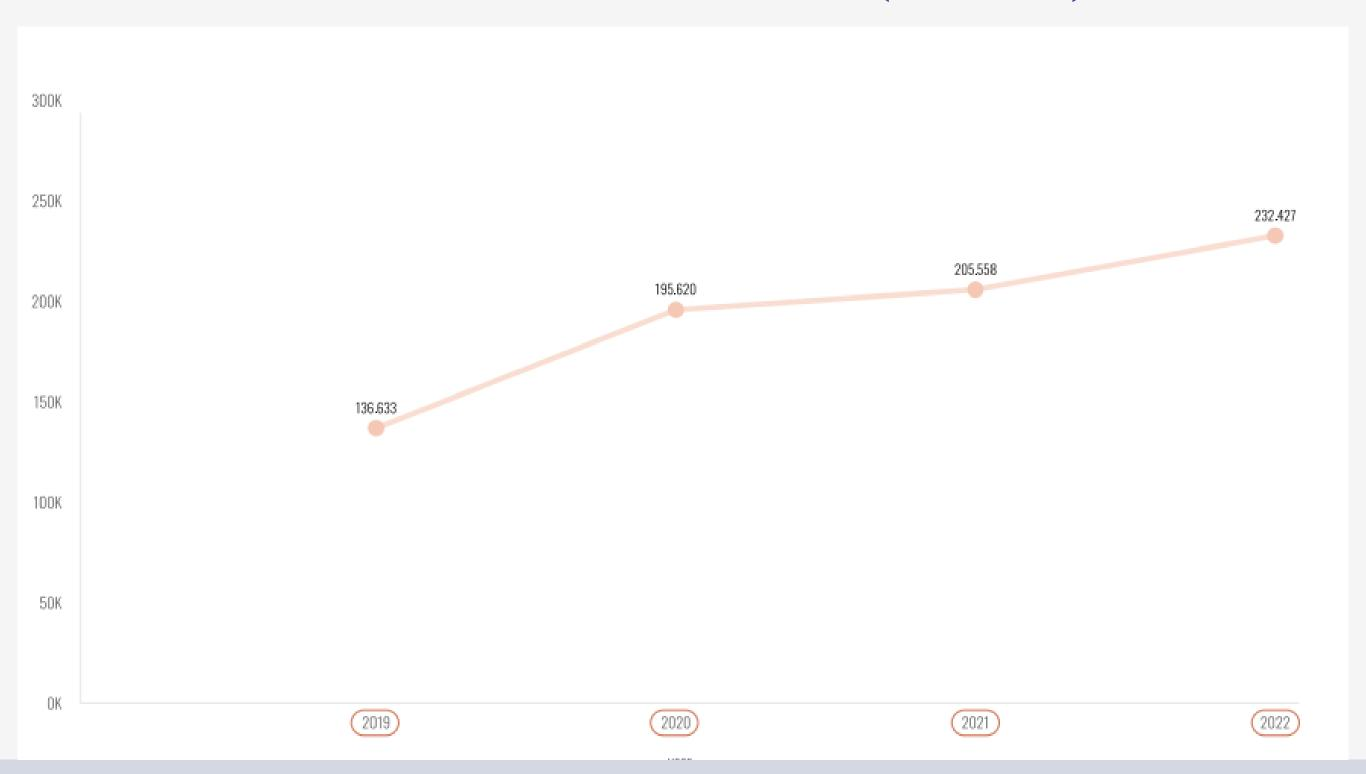
### Imports of EPACs EU27 (+UK)



### Exports of bicycles from the EU27 (+UK)



### Exports of EPACs from the EU27 (+UK)



## CONEBI 2023 Bicycle Industry Market Profile is now available for purchase.

Please contact
<a href="mathias.hierl@conebi.eu">mathias.hierl@conebi.eu</a>
for purchasing inquiries.

1	ABOUT US (		(4)	2022 EUROPEAN BICYCLE	
	Foreword	6		INDUSTRY EMPLOYMENT	
	Background	7		DATA	1440
	The Bicycle Industry in Europe	9		2022 European Bicycle and Bicycle Parts & Accessories Industries Employment	41
	Our Board of Directors	10			
	Our Member Associations and Sponsors	15		2022 European Bicycle Industry Employment	42
2	EUROPEAN PRODUCTION FIGURES			2022 European Bicycle Parts and Accessories Industry Employment	43
	European Bicycle & EPAC Production	21	5	NATIONAL MARKET	
	European EPAC Production	22		SUMMARIES	10000
	European Bicycle Production	23		France	47
	2022 European Bicycle Parts	24		Germany	51
	and Accessories Production			Great Britain	60
3	EUROPEAN SALES FIGURES			Italy	66
	European Bicycle & EPAC Sales	27		Netherlands	73
	European EPAC Sales	28		Spain	77
	European Bicycle Sales	29	6	IMPORTS BICYCLES AND	
	Turnover European Bicycle & EPAC Sales	30		EPACS TO EU 27+UK	
	2022 European Bicycle	31		Bicycle Imports to EU 27+UK	85
	and EPAC Sales by Country	200		Bicycle Imports to EU 27+UK	86
	2021 European EPAC Sales	32		by Country of Origin	
	by Country			EPAC Imports to EU 27+UK	87
	2022 European Share of EPAC Sales by Country	33		EPAC Imports to EU 27+UK by Country of Origin	88
	2022 European Bicycle and EPAC Average Price by Country	34	7	EXPORTS BICYCLES AND EPACS FROM EU 27+UK	
	2022 European EPAC Average Price by Country	35		Bicycle Exports from EU 27+UK	91
	2022 European Overview of Bicycle Segments by Percentage	36		Bicycle Exports Outside EU 27+UK by Country of Origin	92
	2022 European Overview	37		EPAC Exports from EU 27+UK	93
	of EPAC Segments by Percentage	- 555		EPAC Exports Outside EU 27+UK by Country of Origin	94

# Thank you for your attention





CONEBI Colibi-Coliped Since 1960 Representing the European Bicycle Industry